

A«laim

VANISHING POINT



# Dreamcast.

Control of the section of the sectio





#### WARNINGS Read Before Using Your Sega Dreamcast Video Game System

#### CAUTION

Anyone who uses the Segs Dreamcast should read the operating manual for the software and consols before operating them. A responsible adult should read these manuals together with any minors who will use the Sega Dreamcast before the minor uses it.

#### HEALTH AND EPILEPSY WARNING

Some small number of people are susceptible to epileptic seizures or loss of consciousness when exposed to certain flashing lights or light patterns that they encounter in everyday life, such as those in certain television images or video games. These seizures or loss of consciousness may occur even if the person has never had an epileptic seizure.

If you or anyone in your family has ever had symptoms related to epilepsy when exposed to flashing lights, consult your doctor prior to using Sega Dreamcast.

In all cases, parents should monitor the use of video games by their children. If any player experiences diziness, blurred vision, eye or musels twitches, loss of consciousness, disorientation, any involuntary movement or convulsion, IMMEDIATELY DISCONTINUE USE AND CONSULT YOUR DOOR BEPTRE RESOLUTION BEPTRE RESOLUTION FOR A STATEMENT AND A STATEM

To reduce the possibility of such symptoms, the operator must follow these safety precautions at all times when using Sega Dreamcast:

- · Sit a minimum of 6.5 feet away from the television screen. This should be as far as the length of the controller cable.
- . Bo not play if you are tired or have not had much sleep.
- . Make sure that the room in which you are playing has all the lights on and is well lit.
- Stop playing video games for at least ten to twenty manutes per hour. This will rest your eyes, neck, arms and fingers so that you can continue comfortably playing the game in the future.

#### **OPERATING PRECAUTIONS**

To prevent personal injury, property damage or malfunction:

- · Before removing disc, be sure it has stopped spinning.
- The Sega Dreamcast 60-RDM disc is intended for use exclusively on the Sega Dreamcast video game system. Do not use this
  disc in anything other than a Sega Dreamcast console, especially not in a CD player.
- . Do not allow fingerprints or dirt on either side of the disc.
- · Avoid bending the disc. Do not touch, smudge or scratch its surface.
- . Do not motify or enlarge the center hole of the disc or use a disc that is cracked, modified or repaired with adhesive tape.
- . Bo not write on or apply anything to either side of the disc.
- · Store the disc in its original case and do not expose it to high temperature and humidity.
- . Do not leave the disc in direct sunlight or near a radiator or other source of heat.
- Use lens cleaner and a soft dry clean disc, wiping gently from the center to the edge. Never use chemicals such as benzene and paint thinner to clean disc.

#### PROJECTION TELEVISION WARNING

Shill pictures or images may cause permanent picture tube damage or mark the phosphor of the CRT. Avoid repeated or extended use of video games on large-screen projection televisions.

#### SEGA DREAMCAST VIDEO GAME USE

This 60-POM can only be used with the Sega Dreamest video game system. Do not extend to logic this 40-POM on smy other DD players doing so may damage the handphones and/or speakers. This game is learned for home play on the Sega Dreamest video game system way. Unsuborted coorpings, reproduction; com tail public poleromous or bits game is beindinot of applicable laws. The characters and events pertayed in this game are purely fictional. Any similarity to other presons, twing or data, is purely coincidential.

# TABLE OF CONTENTS

LOADING2	
INTRODUCTION4	
MENU NAVIGATION4	
CONTROLS5	
THE SCREEN6	
OPTIONS7	

MODES8
DUCATI RACE8
DUCATI LIFE11
HINTS & TIPS18

# LOADING

 Insert your Ducati World<sup>™</sup> Racing Challenge Sega Dreamcast Specific Disc into your Sega Dreamcast console.

2. Plug your Sega Dreamcast Controller into Controller Port A.

Ducsti World Racing Challenge is a 1-2 player game\*. Before turning the Segs Dreamcast power ON, connect the controller or other peripheral equipment into the control ports of the Segs Dreamcast.

3. Switch on the power to your Sega Dreamcast Unit.

4. You will be prompted to select a VMU on which to save your progress in the game. Each saved game requires 8 blocks of memory. If you do not have a VMU inserted or if does not have adequate blocks to save the game data, you will be alerted but may confinue playing.

While saving a game file, never turn OFF the Sega Dreamcast power, remove the memory card or disconnect the controller.

\*Purchase additional controllers (sold separately) to play with two or more people. To return to the title screen at any point during game play, simultaneously press and hold the A, B, X, Y and START buttons. This will cause the Sega Dreamcast to soft-reset the software.

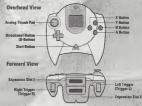
#### SEGA DREAMCAST HARDWARE UNIT



SEGA DREAMCAST VISUAL MEMORY UNIT IVMU


considerably shorten the life of the batteries

#### SEGA DREAMCAST CONTROLLER



Never fouch the Analog Thamle Paid of Togors LIF which huming the Soga Devances power0K (Doing so may disrupt the excitation in the Analog Thamle Paid or Togors LIF which huming the Soga Devances power0K, immediately bars the power II the Analog Thamle Paid or Togors LIF are accountary moved while turing the Soga Devances power 0K, immediately bars the power OFF and ther OH goan making user on to bloch the controller. Operation with non-competition controllers are method.

#### SEGA DREAMCAST JUMP PACKT



# INTRODUCTION

The Ducati name attached to your bike means you're riding the best on the road. You mean to say you're naver hat this experience? Well, get ready for the most absorbing and distalied bike racing game aver! Have you gor what it takes to take a Mike Hailwood replica out on ton te track? Or maybe you'd like to feel the thrill of the modern MH900E? With two cool modes of play, Ducati World Pacing Challenge is the closest thing to being on a real Ducati you'll ever get, minus the helmet hair. Immerse yourself in the history and culture of these exquisite bikes in Ducati Lie. Or maybe you're the type who needs the guick adrenaline rush of Ducati Quick Race? Upgrade & tune your favorite Ducati then challenge a friend. Play for 'keeps' and the winner keeps both bikes. Think you can keep cool under that kind of pressure? No matter what mode you choosa, you're in for one hell of a ride! So, hit the thratte, dump the clutch and wheelie into the sumset of Ducati World Racing Challenge!

# MENU NAVIGATION

 Use the DIRECTIONAL BUTTON OR ANALOG THUMB PAD UP and DOWN to highlight an item.

- Use the DIRECTIONAL BUTTON OR ANALOG THUMB PAD LEFT and RIGHT to toggle through options.
- Press the A BUTTON to confirm a choice/go to the next screen.
  Press the B BUTTON to return to the previous screen (Go Back).

# CONTROLS



## THE SCREEN



- SPEEDOMETER Exactly how fast your bike is going in KM/H.
- GEAR Displays current gear.
- TACHOMETER Shows your RPM's. When the needle's in the red, it's time to shift.
- CURRENT RACE TIME Total elapsed time.
- CURRENT LAP The lap number you are currently racing.
- OURRENT LAP TIME The time you've spent on your current lap.
- RACE POSITION Your ranking in the race.
- BEST LAP TIME The best time for a lap so far.

# **OPTIONS**

Here's where you can adjust Ducati World Racing Challenge to your specifications.

## **Controller** Config

Configure and calibrate controllers here. You can also switch on the vibration function if you are using a Jump Pack (default is off).

## Sound Setup

Here you can adjust the Music and SFX volumes, and make your Mono/Stereo selection.

## Records

Here you can view the fastest lap times on each track. Each track has a separate page for best times. Both reverse and normal tracks are recorded.

## Enter Your Name

You can enter your name here for record keeping purposes. Move through the alphabet with the DIRECTIONAL BUTTON or the ANALOG THUMB FAD and press the A BUTTON to select a letter.

## Credits

Check out all the hard-working people who lovingly hand-crafted Ducati World Racing Challenge just for you

## **MODES** Ducati Quick Race

Ducati Quick Race is the quick route to racing bikes. If you need the immediate adrenaline rush of racing, Ducati Quick Race allows you to progress through a series of bikes and tracks in a more linear fashion than Ducati Life.

You'll start by picking any of the three open tracks. Next, choose from five available bikes and select Normal or Hard difficulty settings.



The Goal is to win each race on each

difficulty setting for a total of eighteen races. There will be awards for winning races. Bikes will be given at various points throughout the game. Complete all eighteen races to open up reverse tracks.

From the Ducati Quick Race Main Menu, you can choose the following.

• SINGLE RACE • TIME ATTACK • LOAD • REWARDS

• 2-PLAYER • PROGRESS • SAVE

## SINGLE RACE

Here you'll be able to select a difficulty and a bike and track that you've opened. You will then enter the race against four other competitors. Try to beat the track at each difficulty with each bike. Select your bike wisely! You'll find a tasty selection from historic Ducati bikes that differ in Max Speed, Grip and Acceleration.

Selecting "Normal" will pit you against easier competitors in a 3-lep race. "Hard" is not for the faint of heart as your CPU opponents will be brutally unforgiving in these 5-lap fights to the finish! The winner on most tracks is the winner overall.

## 2-PLAYER

This is the two-player split screen mode. Player 1 chooses a track to race on and the number of laps in the race, then each player chooses a bike that has been unlocked.

You'll have the same selection of bikes available to you hare that you had in single player Race mode with historic Ducatis, differing in Max Speed, Grip and Acceleration. After you've both made your bike selections...you're off!

## TIME ATTACK

In Time Attack, you can challenge the best time on each track! You'll be able to choose a track and then a bike. Be quick and your name will be in lights!

## PROGRESS

To progress, you must win four races on each track, using Vintage and Modern bikes at both Normal and Hard settings. Refer to the Progress page to check on your game progress. The page contains information on which tracks you ve completed.

9

## LOAD

If you have a Ducati World Racing Challenge saved to your memory card, you can load it here. Remember that your Ducati Life mode save will also be loaded here.

## SAVE

If you have a memory card inserted, you can save your position through Ducati World Racing Challenge here. Ducati World Racing Challenge will also save the top five fastest laps on each track. Remember that your Ducati Life mode save will also be saved here.

## REWARDS

Unlock tracks and bikes for some great rewards! If you ve successfully unlocked an element, you'll get a notice to "Check your Rewards." Then you can look forward to a really cool treat!

FIRST CLASS POSTAGE HERE

التباياتيات

REGISTER ONLINE AT RACING CHALLENGE FOR SEGA DREAMC GAME SYSTEN duct them + 83215

ow

10

From:	 		

## Check here if this Is a new address.

If Di als Di

F

#### WARRANTY REGISTRATION ACCLAIM ENTERTAINMENT INC ONE ACCLAIM PLAZA GLEN COVE NY 11542

## հահահհհհհհհհհհհհհհհհհհ

## Ducati Life

Ducati Life offers you a completely unique approach to racing. You become immersed in Ducati history while you compete for money and, because you are a daring Ducati rider, for opponents' bikes!

#### Methods of Progression through Ducati Life



111

By winning races, you'll be awarded prize money. With that money, you can purchase the following:

Bikes

Leather suits

Helmets

Upgrades

What you choose to purchase with your prize money will determine how you move through Ducati Life. Because you can stick to your plan through the and or deviate to another path at any point during your progression. Ducati Life is rich with opportunity and variety. Here are a few paths to think about as you begin Ducati Life:

PLAYING FOR MONEY: You may want to just acquire wealth by winning easy races again and again, building up a big stash.

PLAYING FOR RACES: Maybe you're the daring type who just wants to tear up every race available. To pursue this path, you'll need to manage your money carefully and buy different bikes along the way. PLAYING FOR PRIDE: Got your eye on a particularly expensive item? A 500GP, maybe? Well, knuckle down because items like that are pricey and you'll have to commit yourself to saving hard. But the pride you'll have in your souped up machine will make it all worthwhile.

PLAYING FOR BIKES: Perhaps your goal is to own every Ducati bike in the game or a particularly desirable bike. Again, this is a difficult task but, as a fearless Ducati rider, you're more than up to the challenge!

PLAYING AGAINST THE CLOCK: The date will advance one day every time you enter a race. You can set your own goal of reaching a milestone in the game – maybe buying your first 996 SPS – at the earliest date possible.

In every case, you are free to choose your own route through the game. However, there are a few obstacles you must overcome to reach your ultimate goal.

# DUCATI LIFE MODE

From the Ducati Life Main Menu, you'll have the following selections:

## **Buy/Sell Bikes**

Select this to check out the Showrooms and either purchase a bike or sell one you already have (see page 14 for more info).

## Try for License

This is where you can take your tests for the following four licenses (see Licenses for more info)

• Basic I License

• Basic II License

• Full License

# Advanced License Leathers

This is where you can spend your cash on some cool leathers.

## Helmets

Keep your cranium safe and stylish with the purchase of some groovy headgear.

## Upgrades

Here you can buy and fit parts for almost any modern bike you own.

## Race

Hit the highway!

## BIKE MENU VINTAGE SHOWROOM

This is where you'll be able to purchase vintage bikes in the Ducati range. These are pristine examples of Ducati bikes from the 50's to the 80's.

## **MODERN SHOWROOM**

Here you'll be able to purchase the more modern bikes from the Ducati range. These are brand new examples from the present range. You can purchase Monsters, ST's, SS's and SBK's. The same options available in the Vintage Showroom are available in the Modern Showroom.

## **USED BIKE TRADERS**

If your pockets are not quite full enough to walk off the Showroom with a brand new Ducati, you may want to check out the second hand Ducati bikes. They are less expensive examples from all the groups. Each bike will have varying performance characteristics dependent on factors like age, mileage act. You can evaluate this in the price. However, each trader will have at least one prime example of each model. Shop around for the best deal between all three traders. The same options available in the Vintage and Modern Showrooms are available here.

Dealership

Ducati Magazine

Classfieds

## LICENSES

Some races cannot be played if you do not hold the relevant license. The more prestigious and valuable races are only available to those that have a license. There are four licenses you will have to play for.

## **Basic I License**

This license is comprised of five basic tests, designed to familiarize you with basic bike handling.

## **Basic II License**

Part II requires you to complete five slightly more advanced tests. These tests are designed to familiarize you with advanced bike handling and cornering.

## **Full License**

In order to gain your Full Road License, you must master five tests assigned to make sure you are familiar with a variety of highly advanced techniques needed to master aspects of the game like difficult corners.

## **Advanced License**

Again, you must master five tests designed to challenge every skill you have! Completion of this license will ensure that you are ready to take on the most brutal competition.

# LEATHERS & HELMETS

You can upgrade both your protective leather suit and your helmet.

# UPGRADES

Here you can purchase upgrades for your bikes. Only modern bikes can be fitted with upgrades.

## RACE

This is the route to every type of flace challenge. When you're happy with the bike you want to race, this is the place to be. Select which type of race you want and...you're off!

You may enter any race that you have the required bike and/or license for. The game will automatically search your garage and make current the bike that is needed to race. You can set which bike is current by accessing the Garage. This is particularly useful for races that any bike may enter.

## ONE PLAYER CHALLENGE In One Player Challenge, you'll peruse

In One Player Challenge, you'll peruse the Challenge Bulletin Board and see who is offering 1 on 1 challenges. The challenges are date dependent so, if you don't accept a challenge, it will disappear after its date is up. Types of challenges on offer will be:

- Winner takes the loser's bike
- Winner collects a prize purse
- Friendly race

## TWO PLAYER CHALLENGE

Herds where you can show off your bike and your skills by battling a friend in a memory card Challenge. To begin, Playar One places heir DUCATI WORLD Racing Challenge save game mamory card in their controller and Player two places their save game memory card in their controller. Both players will then be able to select a bike from their saved game Garage. Player One must then set the

Autoray DUCATILIFE
Autoray DUCATILIFE
Autoray Ducatility of the second s

challenge. You can choose either a race for bikes (loser forfeits his machinel), a race for money or just a friendly race. Next, you must choose a track to race and the number of laps. If both players accept the challenge then the race is on!

# GARAGE

Access information about the bikes and upgrades you've purchased in the Garage. This is also where you can Lad & Save here. DUCATILIFE

## BIKES

Selecting a bike from your garage takes you to the Bike Datails page. On this page, you can view the bike you own and select it to make it the current bike. By using the shortcut icons at the bottom right of the screen you can fit upgrades and tune your bike.

# LOAD/SAVE

If you have a memory card inserted, you can save or load your current position in Ducail World by selecting the memory card icon located at the bottom right of the screen. Please note that both Ducati Life and Ducati Ouick Race data is loaded and saved at the same time. This allows you to jump from mode to mode without having to worry about loading new games.



17

# HINTS & TIPS

18

 Save your game before participating in a challenge to preserve all of your hard work.

 Turns can be deceiving. You may not always need to apply the brake to successfully navigate a turn. Try some of the gentler curves at full throttle.

#### For the hottest hints and codes on ACCLAIM titles: Please call 1-900-407-TIPS (8477)

The cost of the call is \$.95 per minute. You must be 18 or have parental permission and have a touch-tone phone.

#### Ducati World was brought to you by:

CODE: DC Programmer: Graham Kenny Everett PC Programming: Dave Chambers Tools, Bikes & Renderer: Andy Firth Rendering Technology: Steve Bennett & Dr. Andrew Wright Font End: Andy Firth. Dr. Andrew Hague,

Damlan Sinclair & Martin Sommerville Physics & Al: Dr. Andrew Hague Sound & Extras: Mark Parry

ART

Lots of Bikes: Phili Irving More Bikes: Derek Windsor Graphic Design: Lee Garbett Animations: Alan Paul Tracks: Martin Sommerville, John Dunn DESIGN: Lots of Tracks: James Kett Lots of Tracks: Ben Ackerman

MUSIC:

Track Music: Martin Sommerville Intro & Front End: Ben Ackerman SFX: John Davies


MUSIC ACCLAIM ENTERTAINMENT: Audio Director: Stephen Root SFX Wizard: Ben Minto

PRODUCTION: Producer: David Perryman

PRODUCTION ACCLAIM ENTERTAINMENT: Senior Producer: Roger Carpenter Producer: Kevin Watts



DUCATI WORLD WAS DESIGNED AND BUILT BY THE ATD DUCATI WORLD TEAM 1999/2000



#### ACCLAIM® LIMITED WARRANTY

ACCAM warrants to the original purchaser only of the ACCAM enthere product that the medium on which this between programs in concrede is the terminal conclusions and warrantering to purchase of method of method (900 days and a concrete strength on the and ACCAMM is not liable for any losses or dimanage of any ford treatment for our set of the program. ACCAMM strength on the product, product and product strength on the product strength on the concrete for the program ACCAMM strength on the product product product and product strength on the product treatment of the program. ACCAMM strength on the product product product product and the product strength on the concrete for the product and accampany strength on the product product product and the product strength on the concrete for the product and the product product product product product and the product strength on the concrete strength on the product and the product product product product product and the product strength on the concrete strength on the product product product and the product product product product product and the product strength on the concrete strength on the product pr

This warranty is not applicable to formal wer and tear. This warranty shall not be applicable and shall be void the defact in the ACML shall software represent the arrans thread blocks, pursospecially use independent or replect warrant shall be involved to do obtained and an arran thread blocks. The applicable and the applicable warrant shall be involved on the obtained and an arran thread block and the applicable and the applicable warrant shall be involved on obtained and an arran thread block and the applicable lateral to the invert web part spectra of the applicable parts and the applicable and the later for any this ACML applicable. The applicable block and the applicable and the applicable and this ACML applicable involved the applicable parts and the applicable and the applicable and this ACML applicable. The applicable block applicable and the applicable and this ACML applicable involved in the applicable and the applicable and the applicable applicable and the applicable applicable and the applicable applicable and the applicable applicable and the applicable applicable applicable and the applicable ap

Some states do not allow limitations as to how long an implied warranty lasts and/or exclusions or limitations of indental or consequential damages as the above limitations and/or exclusions of liability may not apply to you. This warranty gives you specific rights, and you may also have other rights which vary from state to state.

This warranty shall not be applicable to the extent that any provision of this warranty is prohibited by any federal, state or municipal law which cannot be pre-empted.

Repairs/Service after Expiration of Warranty-If your software product requires repair after expiration of the 90-day Limited Warranty Period, you may contact the Consumer Service Department at the number listed below. You will be advised of the estimated cost of repair and the shipping instructions.

#### Acclaim Hotline/Consumer Service Department (516) 759-7800

Ducit Worff<sup>14</sup> Baing Datienge and Acciain® 4.9 Call Acciain Entertainment, Inc. All Hights Reserved. Tock Shan of seed Andrem to Detail. All Hights Reserved. Tock/Tar and a sociational took mends are owned in Securition 15 Securities (2014) and used under lonces WMRSHIE (2014) This 4.9 Call Clickerook Games Limited. Developed by Dockwork Games Limited. User Manaai Took and Markov Gazo (2014) Call Clickerook Games Limited. Developed by Dockwork Games Limited. Development, Inc. ALL RMETS RESERVED. Marketod by Acciain. Distributed by Acciain Distribution, Inc., One Acciain Plaza, Gain Cove, M11942-2777.

#### www.acclaim.com

#### ESRB RATING

This product has been rated by the Entertainment Software Rating Board. For information about the ESRB rating, or to comment about the appropriateness of the rating, please contact the ESRB at 1-800-771-3772.

Sign is negative la the LSP may and Devices 4 Office. App., Interest to the laboration of the LSP may and Devices 4 Office. App., Interest to the laboration of the LSP may and Devices 4 Office 1 App. Comparison

