


U/SNS-AUNE-USA

Mr. Do!™

ARCADE CLASSIC



Black Pearl Software c/o T-HQ, Inc.
5016 N. Parkway Calabasas, Suite 100, Calabasas, CA 91302
© 1982 UNIVERSAL SALES CO., LTD. Black Pearl Software is a trademark
of T-HQ, Inc.

Printed in USA



INSTRUCTION BOOKLET

SUPER NINTENDO
ENTERTAINMENT SYSTEM

WARNING: PLEASE READ THE ENCLOSED CONSUMER INFORMATION AND PRECAUTIONS BOOKLET CAREFULLY BEFORE USING YOUR NINTENDO® HARDWARE SYSTEM OR GAME PAK.

THIS PRODUCT HAS BEEN RATED BY THE ENTERTAINMENT SOFTWARE RATING BOARD. FOR INFORMATION ABOUT THE ESRB RATING, OR TO COMMENT ABOUT THE APPROPRIATENESS OF THE RATING, PLEASE CONTACT THE ESRB AT 1-800-771-3772.



THIS OFFICIAL SEAL IS YOUR ASSURANCE THAT NINTENDO HAS APPROVED THE QUALITY OF THIS PRODUCT. ALWAYS LOOK FOR THIS SEAL WHEN BUYING GAMES AND ACCESSORIES TO ENSURE COMPLETE COMPATIBILITY. ALL NINTENDO PRODUCTS ARE LICENSED BY SALE FOR USE ONLY WITH OTHER AUTHORIZED PRODUCTS BEARING THE OFFICIAL NINTENDO SEAL OF QUALITY.

LICENSED BY



NINTENDO, SUPER NINTENDO ENTERTAINMENT SYSTEM AND THE OFFICIAL SEALS ARE REGISTERED TRADEMARKS OF NINTENDO OF AMERICA INC. © 1991 NINTENDO OF AMERICA INC.



CONTENTS

Mr. Do Does It Again!	2
Doing Mr. Do	3
Doing The Controls	4
Doing The Menu	6
Doing 1 Player or 2 Players	7
Doing Original Mr. Do	8
Doing Combat Do-ty	8
Doing Options	9
Doing Strategies	10
Apples	10
Magic Ball	10
Plate-Do-Jour	11
Doing Extra Lives	11
Doing The Score	12
Points For Creeps	12
Points For Food	12
The Score Reports	13
The High Score Record	13
Doing The Warranty	17

MR. DO DOES IT AGAIN!

Whoop-de-Do! Mr. Do is do-run-runnin' again. Skippety-do-dah — my oh my, what Mr. Do eats! Plenty of cherries headin' his way — flippety-do-dah, it's a Mr. Do day! He's eatin' up, eatin' down, eatin' all around do town — Tunnel Town, that is, where the pickin's are plentiful! Out of do way now, he's got plate-do-jour on his mind. And shoo-be-do, when creeps come 'round, Mr. Do's got apples to drop — do-wop-do-wop, right down on top! He's do-lightful, do-licious, do-lovely, and he can't be do-plicated. So forget just doing it — get ready to Mr. Do it!



2



DOING MR. DO

There are do-zens of levels to do — and, Mr. Do can complete any level in one of these 3 do-able ways:

- He can do-vour all the cherries in the scene.
- He can do away with all the creeps in the scene.
- He can do what it takes to get an extra Mr. Do life.

When Mr. Do gets really good at doing a level one way, try a different way for more challenge.

Tip: Look carefully each time Mr. Do starts the same level over. The scene may not be exactly the same!

3

DOING THE CONTROLS

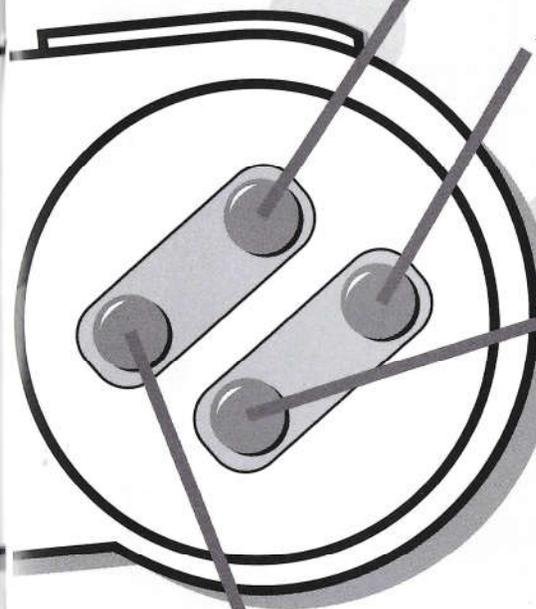
Control Pad
Pressing in all 4 directions
helps Mr. Do dig tunnels
all over the place



Select Button
Not Used

Start Button
Pauses your game;
press it again to
start the action again

Control Pad
Pressing left or right
pushes Apples left and right
and drops them down
the tunnels you dig



X Button
Not Used

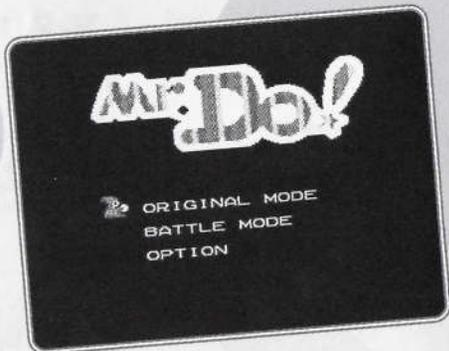
A Button
Throws
Mr. Do's
Magic Ball

B Button
Throws
Mr. Do's
Magic Ball

Y Button
Not Used

DOING THE MENU

Do press the Start Button to get to the Menu (yum, yum!). Then use your Control Pad Up and Down to select Original Mode, Battle Mode or Options. When the cursor is where you do want it, press the Start Button.



When you choose Original Mode a menu with 1 Player or 2 Players will appear. Do choose with the Control Pad and press the Start Button to begin play.

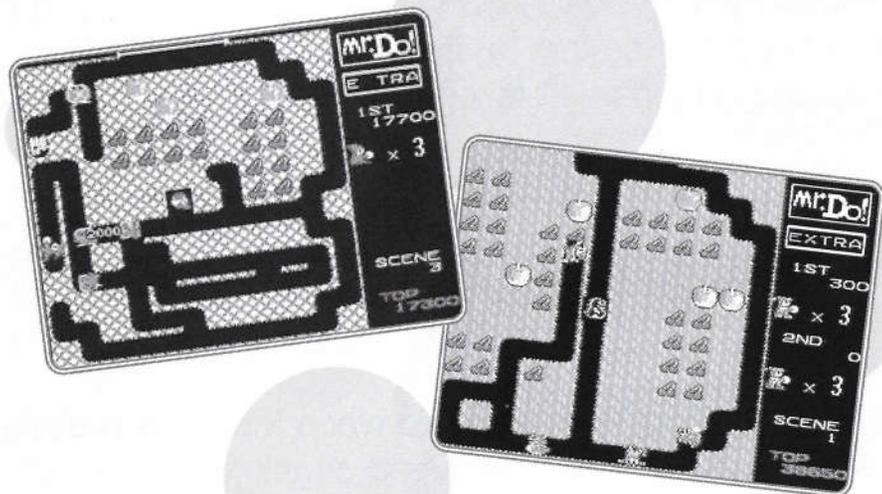
Tip: Mr. Do should start moving right away — no need to do-dle.

When you choose Battle Mode and press the Start Button, play begins immediately, as Battle Mode is always for 2 players.

Tip: Check out Options first, before you choose your Mode.


DOING 1 PLAYER OR 2 PLAYERS

Do do that voo-do that two do so well! When you want to do 2 players, here's what to do: #1 does what #1 can do 'til #1 can do no more, then #2 does what #2 can do. In other words, you'll do a player change right in the middle of every level until you run out of Mr. Do! It's do-uble fun! No finger drums done!



DOING ORIGINAL MR. DO

You are the Do-man! You do love to eat. So dig, daddy, dig! All these cherries will more than do ya...You just do what you gotta do! And, when there's creeps runnin' 'round tryin' to do ya harm — go ahead and do 'em in! If you do 2 Player Mode, you and a friend will take turns do-ing it!



DOING BATTLE DO-TY

Battle Mode is the thing to do when Mr. Do is really two. There's a blue Mr. Do and a pink Mr. Do (or is it Ms. Do?) to battle it out for higher scores, more lives and more to do!

DOING OPTIONS

Do not touch that button — unless you do want to customize your Mr. Do! When you do opt for options, you do have the chance to do up to five Mr. Do lives, and do levels from easy to hard. Do whatever it takes to make it a do-able game for the do-fusses and the do-be-do-be-do-greats residing in your do-main. After you do your options, press the Start Button to get back to the main Menu. And, if you do want variety on do background music (BGM) and do sound effects (S.E) you can set BGM from 0 to 13 and S.E from 0 to 23.

Tip: Remember that when you reset your Super NES, options default back to 3 lives and normal level settings.



DOING STRATEGIES

Apples

Do push those Apples right or left to block or do-bilitate creeps.

Do drop them down tunnels to really do 'em some harm. But do notice that pushing heavy apples makes Mr. Do do things a little slower. Do be careful, Mr. Do shouldn't drop Apples on himself. Ouch!

Note: You'll notice that dropping an Apple one level doesn't wreck the apple, but do be careful: dropping apples farther when you do not see a creep only wastes them. Don't make Mr. Do remind you about wasting food!



Magic Ball

Do not forget to throw Mr. Do's Magic Ball by pressing your A or B Buttons.

When it does hit those creeps, it'll do some harm and give you some points.

But remember, you won't be able to throw again 'til Mr. Do's Magic Ball returns.

Plate-Do-Jour

When you see that yummy food stuff appear in the center of the scene, gobble it up if you dare. Doing so will freeze the action for a bit, but do watch out for even creepier creeps comin' atcha!

Tip: When those creeps become creepier, they do have the power to dig tunnels and destroy Apples. Do-readful!

Tip: Regular creeps can't dig tunnels, so Mr. Do shouldn't make tunnels for them!



DOING EXTRA LIVES

To get extra Mr. Do lives, you do want to collect the letters that spell the word E-X-T-R-A. You'll see them appear up top as you do away with the creepiest creeps.


DOING THE SCORE

Points For Creeps

- You do collect 500 points when you wipe out a creep with Mr. Do's Magic Ball.
- You do collect 1,000 points when you wipe out a creep with a falling Apple.

Points For Food

You do get 50 points for every cherry you eat. You do get 500 points for every string of cherries you eat. Do think about that as you get better and better at doing Mr. Do. You do get 1,000 points for eating the special food thing (the plate-do-jour) in the middle — and 500 for each wave you do!



DOING HEADS




The Score Reports

After you do 3 levels of Mr. Do, you'll get a report on how you're do-ing. You'll see the score and time. After ten levels you'll see a report of your average scores and times.

The High Score Record

When you do Mr. Do well, you get to do your initials in a rank of high scorers. To do your initials, press the Control Pad Right or Left, then press the A Button when the letter is the one you do want. Use the Control Pad to move the cursor over one space to do the next letter, and so on. Press the Start Button to get back to the main Menu.



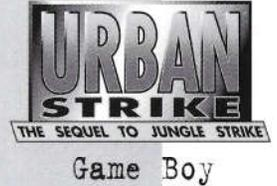
Available NOW



Super NES



Coming SOON



<http://www.thq.com>

For the coolest tips on the hottest games, call the Black Pearl/Malibu Games Hint Line!

1-900-370-HINT

\$.85/min. (automated) - \$1.15/min. (live 9am-5pm PST) Must be 18 years of age or have parental permission. Touch-tone phone required. T•HQ, Inc., Calabasas, CA.

To order directly, call:

1-818-879-5728

For orders only – not game hints

Use your Visa or MasterCard while supplies last. Phone prices subject to change without notice. Also available from your favorite local retailer.

